

Residential/Commercial Gas Smith Residential/Commercial Tankless Water Heaters

TANKLESS HIGH EFFICIENCY **CONDENSING MODELS**

Ultra-Low NOx Gas Tankless Water Heaters with Condensing Technology featuring an unprecedented 0.95 Energy Factor which lowers operating costs and is environmentally friendly

FEATURES

CONTINUOUS MAXIMUM FLOW RATES UP TO 10.0 GPM

ENERGY STAR® OUALIFIED

AVAILABLE IN NATURAL GAS OR PROPANE (LP)

ATI 540H & ATO 540H CAN BE USED IN BOTH RESIDENTIAL AND **COMMERCIAL APPLICATIONS**

INDOOR MODEL - INCLUDES INTEGRATED TEMPERATURE CONTROLS AND ADVANCED DIAGNOSTICS TO SIMPLIFY TROUBLESHOOTING

OUTDOOR MODEL - INCLUDES A WALL MOUNT TEMPERATURE REMOTE CONTROLLER AND ADVANCED DIAGNOSTICS TO SIMPLIFY TROUBLESHOOTING

FACTORY-INSTALLED POWER CORD INCLUDED FOR INDOOR MODELS

DURABLE HEAT EXCHANGER

- Primary Heat Exchanger is constructed of HRS35, a Commercial-Grade Copper that is more resilient to erosion. HRS35 is 25x better at heat transfer than stainless steel thus stabilizing outgoing water temperatures quicker
- Secondary Heat Exchanger is made of Type 316L Stainless Steel to protect against corrosion

EASY-LINK UP TO 4 UNITS (540H MODELS ONLY)

■ With no additional parts or accessories needed

MULTI-LINK UP TO 20 UNITS (540H MODELS ONLY)

COMMON VENT UP TO 8 UNITS

COMPLIES WITH LEAD FREE STANDARDS

SAFETY FEATURES:

- Air-Fuel Ratio (AFR) Sensor
- Exhaust & Water Temperature Safety Control
- Overheat Cut-Off Fuse

INTERNAL FREEZE PROTECTION SYSTEM

POWER DIRECT VENT DESIGN

- Exhaust, 3" PVC Venting up to 70 Feet or 4" PVC Venting up to 100 Feet
- Provides flexible venting with PVC, CPVC, or ABS Pipe for Intake and Exhaust (solid core only). Canadian Installations Require ULCS636 Listed PVC or CPVC Pipe for
- Category IV Stainless Steel venting can also be used

ACCESSORIES

- Pipe Cover
- Neutralizer Kit
- Isolation Valve Kits
- Concentric Termination

PRODUCT PRESERVERS® ANTI-SCALE SYSTEM

WARRANTY

- 15-year limited warranty on heat exchanger in residential applications
- 10-vear limited warranty on heat exchanger in commercial applications
- 5-year limited warranty on all parts

ATI and ATO240-540H



INDOOR MODELS



OUTDOOR MODELS

















ANSI Z21.10.3

CSA 4.3



TANKLESS HIGH EFFICIENCY CONDENSING MODELS

		GAS CONSUMPTION INPUT		INLET GAS PRESSURE				HOT/COLD	DIMENSIONS IN INCHES			UNIT
MODEL NUMBER	FUEL TYPE	MINIMUM BTU/H	MAXIMUM BTU/H	MINIMUM W.C.	MAXIMUM W.C.	ENERGY FACTOR	MAX GPM*	AND GAS CONN.	A HEIGHT	B WIDTH	C DEPTH	WEIGHT (LBS)
INDOOR												
ATI-240H-N	Natural	15,000	160,000	5.0	10.5	0.95	6.6	3/4" NPT	23-5/8	17-3/4	11-1/4	58
ATI-240H-P	Propane	13,000	160,000	8.0	14.0	0.95	6.6	3/4" NPT	23-5/8	17-3/4	11-1/4	58
ATI-340H-N	Natural	15,000	180,000	5.0	10.5	0.95	8.0	3/4"NPT	23-5/8	17-3/4	11-1/4	58
ATI-340H-P	Propane	13,000	180,000	8.0	14.0	0.95	8.0	3/4"NPT	23-5/8	17-3/4	11-1/4	58
ATI-540H-N	Natural	15,000	199,000	5.0	10.5	0.95	10.0	3/4"NPT	23-5/8	17-3/4	11-1/4	59
ATI-540H-P	Propane	13,000	199,000	8.0	14.0	0.95	10.0	3/4"NPT	23-5/8	17-3/4	11-1/4	59
OUTDOOR												
ATO-240H-N	Natural	15,000	160,000	5.0	10.5	0.95	6.6	3/4" NPT	23-5/8	17-3/4	11-1/4	58
ATO-240H-P	Propane	13,000	160,000	8.0	14.0	0.95	6.6	3/4" NPT	23-5/8	17-3/4	11-1/4	58
ATO-340H-N	Natural	15,000	180,000	5.0	10.5	0.95	8.0	3/4"NPT	23-5/8	17-3/4	11-1/4	58
ATO-340H-P	Propane	13,000	180,000	8.0	14.0	0.95	8.0	3/4"NPT	23-5/8	17-3/4	11-1/4	58
ATO-540H-N	Natural	15,000	199,000	5.0	10.5	0.95	10.0	3/4"NPT	23-5/8	17-3/4	11-1/4	59
ATO-540H-P	Propane	13,000	199,000	8.0	14.0	0.95	10.0	3/4"NPT	23-5/8	17-3/4	11-1/4	59

All dimensions are in inches

¹⁵⁻¹⁵⁰ psi Water Pressure. 40 psi or above is recommended for maximum flow.

^{*}Current numbers based on factory testing; 0.5 GPM for activation; 0.4 GPM required for continuous fire after initial ignition.

Indoor models are certified from sea level to 10,100 ft. elevations.

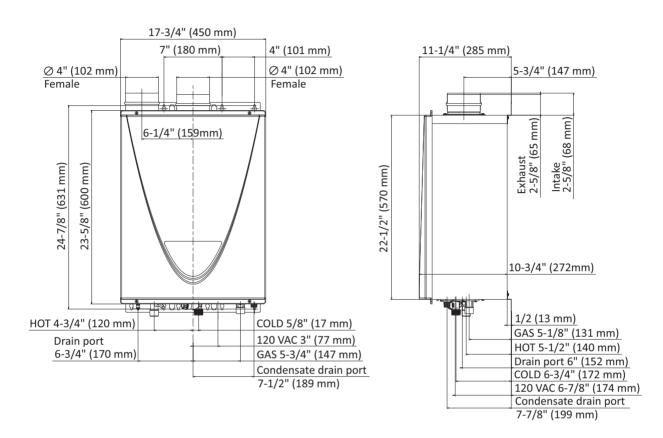
In accordance with ANSI Z21.10.3, CO emission does not exceed 400 PPM for normal input.

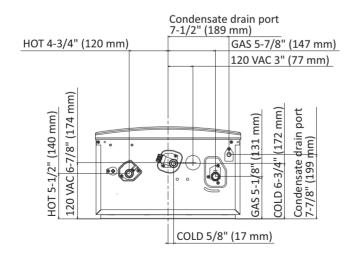
The manufacturer reserves the right to discontinue, or change at any time, specifications or designs without notice and without incurring obligation.

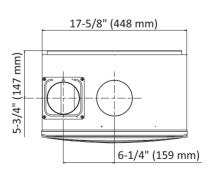


Residential/Commercial Gas Tankless Water Heaters

INDOOR MODEL



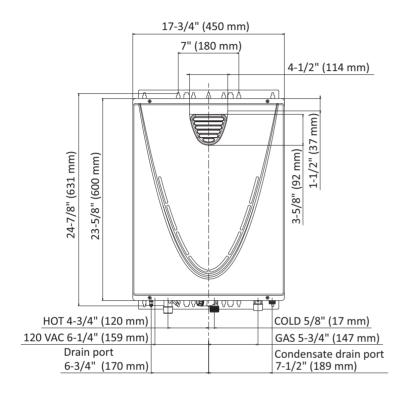


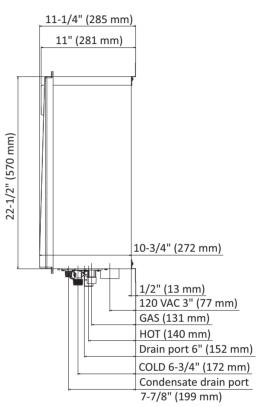


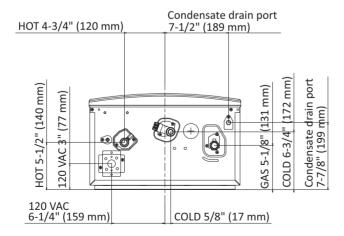


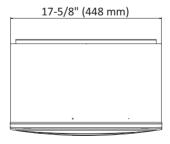
Residential/Commercial Gas Tankless Water Heaters

OUTDOOR MODEL











11.0

10.0

9.0

8.0

7.0

6.0 5.0

4.0

3.0

2.0

1.0 0.0

0

20

Rate (GPM)

FLOW RATE VS TEMPERATURE RISE

240H Flow Rate vs. Temperature Rise

Flow Rate vs. Temperature Rise 11.0 10.0 9.0 8.0 (GPM) 7.0 6.0 Rate (5.0 Flow 4.0 3.0 2.0 1.0

Temperature Rise (°F)

340H

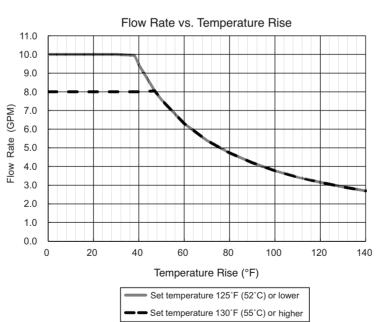
Temperature Rise (°F)

540H

100

0.0

20



For Technical Information call 1-877-737-2840. A. O. Smith Corporation reserves the right to make product changes or improvements without prior notice.

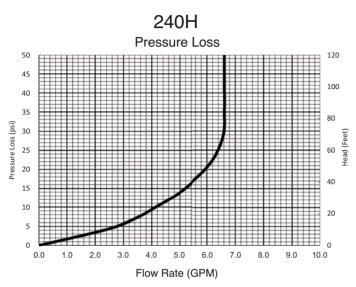
100

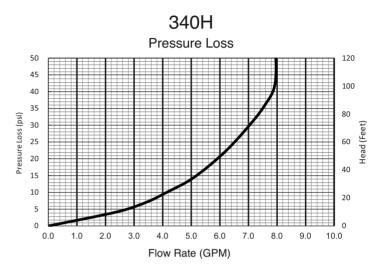
80



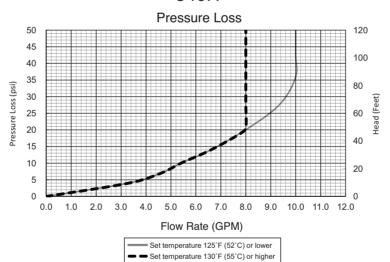
Residential/Commercial Gas Tankless Water Heaters

PRESSURE LOSS





540H



Specification

Water heater(s) shall be Model _____ as manufactured by A. O. SmithWater Heaters, shall be a copper coil integral fin and tube construction with quick release brass or bronze waterways. Heater(s) will be factory assembled and tested.

The heater shall be vented with 3" or 4" Schedule 40 PVC, CPVC, or ABS vent pipe, or stainless steel Category III vent pipe at a distance not to exceed 70' (equivalent) for 3" vent or 100' (equivalent) for 4" vent, terminating vertically or horizontally as prescribed. Intake air pipe may be of such material as ABS, PVC, galvanized B-Vent, corrugated aluminum or stainless steel, or Category IV stainless steel not to exceed 70' (equivalent) for 3" vent or 100' (equivalent) for 4" vent.

The heater(s) shall be controlled by an onboard solid-state printed circuit board monitoring incoming and outgoing temperatures with factory installed thermistors, sensing and controlling flow rate to set point temperature, controlling both air and gas mixture inputs to maintain thermal combustion efficiency. The heater(s) shall also consist of inline fusing, a spark ignition and sensor system, aluminized stainless steel burners, an air-fuel ratio sensor, a hi-limit temperature switch, modulating and proportional gas valves, a freeze protection sensor with ceramic heating blocks, and an overheat cutoff fuse.

The water heater(s) shall be CSA listed, exceed the energy efficiency requirements of ASHRAE 90.1b-1992, and shall comply with SCAQMD Rule 1146.2 Ultra-Low NOx Standards.

For Technical Information call 1-877-737-2840. A. O. Smith Corporation reserves the right to make product changes or improvements without prior notice.